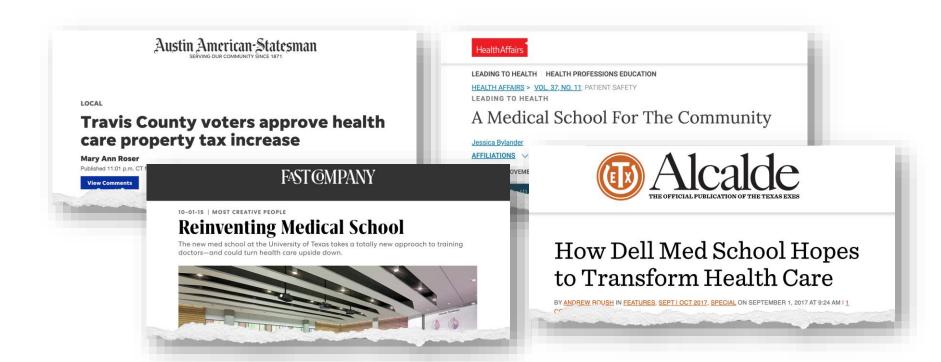


# PROGRESS & IMPACT ALIGNED WITH THE UT AUSTIN / CENTRAL HEALTH AFFILIATION AGREEMENT



### A VISION FOR BETTER HEALTH FOR ALL





#### PROGRESS BUILT ON PARTNERSHIP

























### **AFFILIATION AGREEMENT**







July 2014 signed

25 years term





#### **AFFILIATION AGREEMENT**

An essential aspect of Central Health's vision is the organization, construction and operation of a medical school by UT Austin.

UT System funding of \$25 million per year for Dell Med plus \$5 million per year for faculty recruitment, and **local community support a total of \$35 million per year** for the direct support of the UT Austin Dell Medical School.






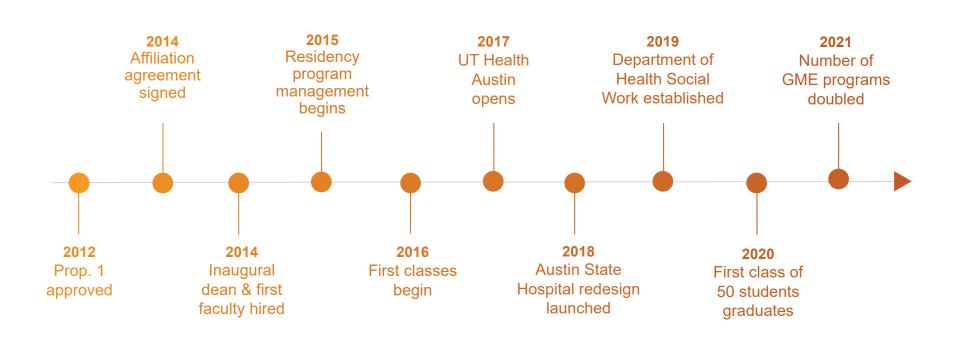
#### **AFFILIATION AGREEMENT**

**Permitted investments** include the provision of direct operating support to UT Austin that will be used by UT Austin in its discretion to facilitate and enhance:

- Development, accreditation and on-going operation of the UT Austin Dell Medical School and its administrative infrastructure;
- Recruitment, retention and work of the UT
   Austin Dell Medical School faculty, residents,
   medical students, researchers, administrators,
   staff and other clinicians; and
- Other related activities and functions as described in the agreement.



### **OUR PROGRESS AS PARTNERS**





# WHAT COMMUNITY INVESTMENT MAKES POSSIBLE

#### **EXPERTS & INFRASTRUCTURE**

**13** Academic Departments

12 Centers & Institutes

306 Regular Faculty Employed by Dell Med

**825** Staff

#### **WORK & IMPACT ACROSS FOUR PILLARS**



Education



Research



Clinical Care



Healthscape



Health beyond clinics and hospitals



# WHAT COMMUNITY INVESTMENT MAKES POSSIBLE: EDUCATION



UNDERGRADUATE MEDICAL EDUCATION (UME)

~200 mission-focused students

**94%** Texas residents (>90% required by state law)

23% identify with a race or ethnicity underrepresented in medicine (U.S. med schools' avg: 20%)

**61% women** (U.S. avg: 53.6%)

Academic year 2021-2022



GRADUATE MEDICAL EDUCATION (GME)

**401** physicians in training

21% of residents identify with a race or ethnicity underrepresented in medicine (U.S. residency program avg: 13.8%)

**54% women** (U.S. avg: 46%)

Academic year 2022-2023



### CONTINUING MEDICAL EDUCATION (CME)

Education and support for all community physicians:

**638 CME-accredited** activities **31,629 participants** (2021)

Includes

**35** COVID-focused town halls hosted in collaboration with the Travis County Medical Society (2020-2022)




# WHAT COMMUNITY INVESTMENT MAKES POSSIBLE: RESEARCH

**\$89 million** in research funding

**110** investigators

**252** research projects




### ADVANCING HEALTH EQUITY

Research includes street medicine and the use of technology to improve care for people experiencing homelessness.



### PREVENTING DRUG OVERDOSES STATEWIDE

The Project Connect digital reporting and surveillance system is improving overdose reporting, tracking and prevention across Texas.



### UNDERSTANDING COVID-19

Studying the role of the immune system with implications for patients with COVID-19 and long COVID, as well as other diseases.



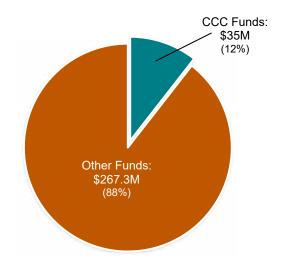
### **BUDGET OVERVIEW**

	Planned Permitted Investment Allocation (Projected)	Planned Permitted Investment Allocation (Budgeted)
Women's Health	\$3,070,000	\$2,800,000
Surgery	\$3,720,000	\$3,800,000
Internal Medicine	\$4,330,000	\$4,200,000
Livestrong Cancer Institutes	-	-
Neurology	-	-
Psychiatry	-	-
Population Health	\$1,180,000	\$1,200,000
Pediatrics	\$2,050,000	\$1,500,000
Diagnostic Medicine	-	-
Neurosurgery	-	-
Ophthalmology	-	-
Clinical Practice Operations	\$6,300,000	\$5,400,000
Medical Education	\$2,530,000	\$2,000,000
Health Ecosystem	\$580,000	\$500,000
Health Equity	\$540,000	\$500,000
Value Institute	\$230,000	\$200,000
Design Institute	\$220,000	-
Overhead Allocation*	\$13,490,000	\$12,900,000
Total	\$38,240,000	\$35,000,000

**FY22** 

**FY23** 

Total FY23 budgeted expenditures: \$302.3M



Dell Med leverages separate philanthropic support for Oncology, Neurology, Psychiatry, Neurosurgery, and Ophthalmology.

\*Overhead allocation supports salaries and operating costs in departments such as IT, business support, communications, utilities, etc.



### **EXAMPLES OF IMPACT**



Attracting Top Doctors & Training Specialists



Coordinating & Expanding Safety Net Care




**Benefiting All Travis County Residents** 



Improving Health Beyond Clinics & Hospitals



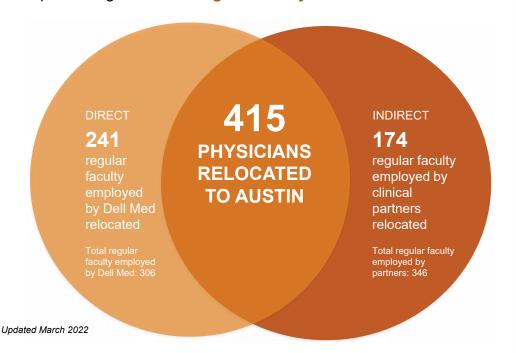
**Collaboratively Addressing Gaps** in the Integrated Delivery System





#### **ATTRACTING TOP DOCTORS & TRAINING SPECIALISTS**

Dell Med is directly or indirectly connected to attracting **415** new doctors — representing **64%** of all regular faculty — to Austin since 2014.



Of 306 regular faculty employed by Dell Med,

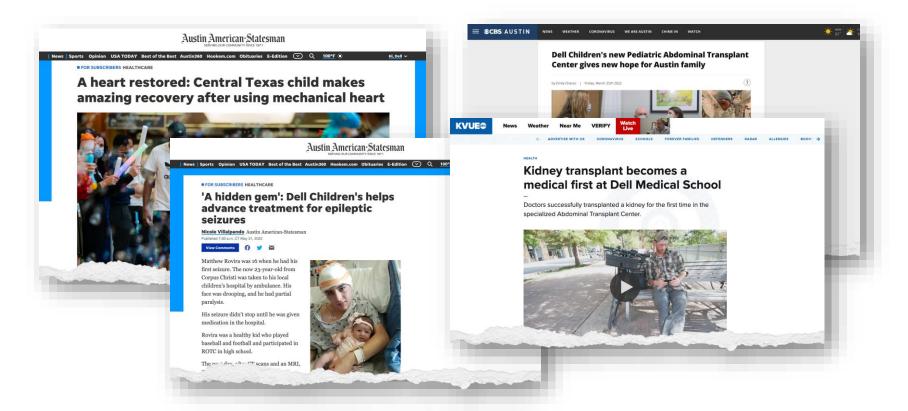
# 42% specialize in areas of need

identified in Central Health's Equity-Focused Service Delivery Strategic Plan:

- Cardiology
- Ear, Nose and Throat
- Gastroenterology
- Gynecologic Surgery
- · Hematologic Oncology
- Nephrology
- Neurology
- Ophthalmology
- Orthopaedic Surgery
- Primary Care
- Psychiatry



# **ATTRACTING TOP DOCTORS**& TRAINING SPECIALISTS





#### **ATTRACTING TOP DOCTORS & TRAINING SPECIALISTS**



#### **UNDERGRADUATE MEDICAL EDUCATION (UME)**

**143** medical school graduates

(2020-2022)

41% staying in Texas for residency

(59 of 143 graduates since 2020)

Nearly 1 in 4 staying in Austin

(31 graduates since 2020)



#### **GRADUATE MEDICAL EDUCATION (GME)**

**567** residency graduates

(since 2015; excluding 2022 data)

69% now practicing in Texas

(261 of 376\* immediately entering practice)

**43**% now practicing in Central Texas

(161 of 376\* immediately entering practice)

### U.S. GME Data 2011-2020

Nationally, **57%** of individuals who complete residency training practice in the state of their training.

Source: AAMC

\*Excludes 191 resident graduates pursuing advanced training



# **COORDINATING & EXPANDING SAFETY NET CARE: GROWING RESIDENCY PROGRAMS**

Residents and fellows provide

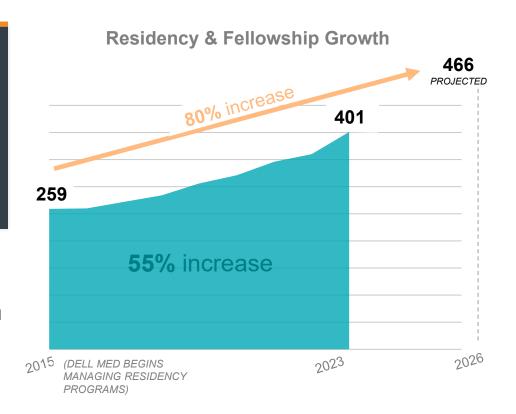
**730K+** hours of care to patients at **80+** hospitals and community clinics (2022)

Includes

**500K+ hours of care** for patients at Dell Seton Medical Center, Dell Children's, Ascension Seton Shoal Creek and CommUnityCare

In collaboration with Ascension Seton, Dell Med has **more than doubled** the number of residency and fellowship programs to 46 in the last two years.

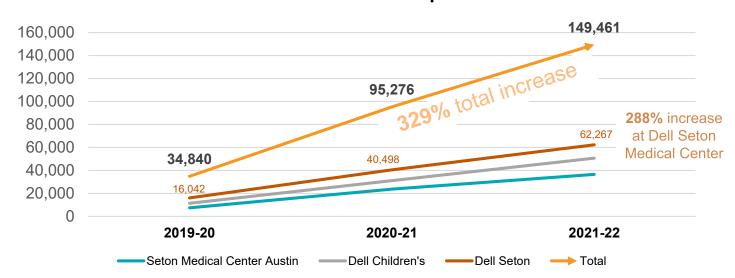
New programs include areas of need identified in Central Health's Equity-Focused Strategic Plan, such as Ophthalmology, Neurology, Gastroenterology and Addiction Psychiatry.





### BENEFITING ALL TRAVIS COUNTY RESIDENTS: CARE PROVIDED BY DELL MED RESIDENT PHYSICIANS

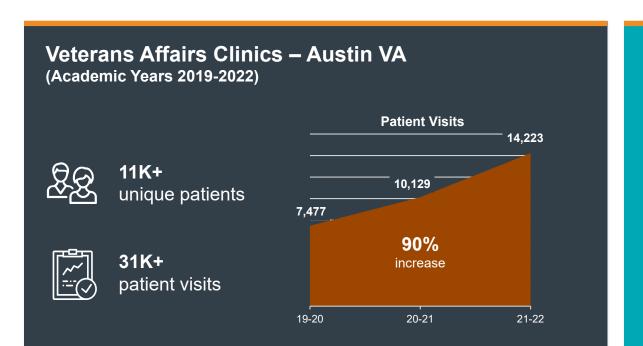
### Patient Visits by Resident Physicians at Ascension Seton Hospitals





### BENEFITING ALL TRAVIS COUNTY RESIDENTS: CARE PROVIDED BY DELL MED RESIDENT PHYSICIANS

In addition to Ascension Seton hospitals, Dell Med residents and fellows provide care in clinics across the community, including:



CommUnityCare
Health Centers
(Annualized Data, 2021)



**12K+** unique patients



**20K+** patient visits



### **BENEFITING ALL TRAVIS COUNTY RESIDENTS: CARE PROVIDED BY DELL MED FACULTY**

Of 306 regular faculty employed by Dell Med, 200 (65%) work full- or part-time in the community with a range of clinical partners, including:



Lone ★ Star Circle of Care






Regular faculty provide


#### 280K+ hours of care

in the community each year, including for patients with low income (does not include UT Health Austin clinics).

Faculty-provided specialty care includes areas of need identified in Central Health's Equity-Focused Service Delivery Strategic Plan, including primary care, cardiology, gastroenterology, neurology and psychiatry.



# BENEFITING ALL TRAVIS COUNTY RESIDENTS: CARE PROVIDED AT UT HEALTH AUSTIN



The UT Health Austin clinical practice, primarily operating from Dell Med's Health Transformation Building, includes **60+ primary care, walk-in and specialty clinics**, with adult and pediatric programs in partnership with Ascension Seton and Dell Children's Medical Center.

In the last year:



**24K+** unique patients



**80K+** patient visits

#### About 1 in 3

patient visits (25,162, or 31%, of 80,077) were funded by MAP, Medicaid or Medicare

#### **590**

surgeries performed at the Ambulatory Surgery Center (Opened in 2021)



### **IMPROVING HEALTH BEYOND CLINICS & HOSPITALS**



#### **COMMUNITY HEALTH WORKERS**

- Focus on improving access and reducing inequities
- Examples include care transitions and outreach to those experiencing homelessness
- Partners include Dell Seton Medical Center, Lone Star
   Circle of Care, Go Austin/Vamos Austin, CommUnityCare
   and Integral Care



#### **CANCER PREVENTION & CONTROL**

In partnership with CommUnityCare:

#### **Colorectal Cancer**

- 48,000+ colorectal cancer test kits mailed to patients resulting in 400+ colonoscopies (since 2017)
- Collaboratively doubled screening rate for CUC patients to 40%

#### **Lung & Alcohol Related Cancers**

4,500 patients screened



### **IMPROVING HEALTH BEYOND CLINICS & HOSPITALS**



#### MENTAL HEALTH

- Austin State Hospital redesign in collaboration with Texas Health and Human Services Commission (opening 2023)
- Planning for the Travis County Forensic Mental Health
   Project (intersection of criminal justice system & mental health)
- First-of-its-kind Department of Health Social Work
- Center for Youth Mental Health



#### **HEALTH EQUITY**

- Data collection partnership focused on race, ethnicity and language
- Research addressing asthma disparities in children
- Community-Driven Initiatives program supports healthfocused initiatives led by community organizations
- Evaluation partner for projects related to food access in Eastern Travis County

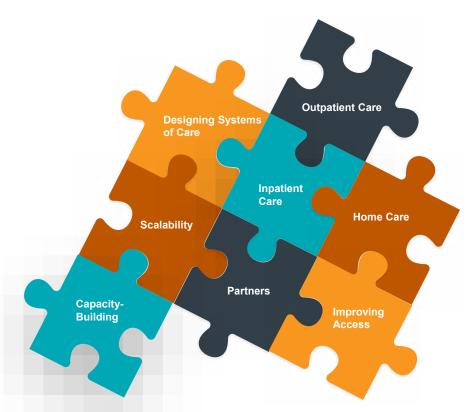


COLLABORATIVELY ADDRESSING GAPS IN THE INTEGRATED DELIVERY SYSTEM

Together, we are working toward a comprehensive system of care that patients and families experience as seamless.

### Examples of success include:

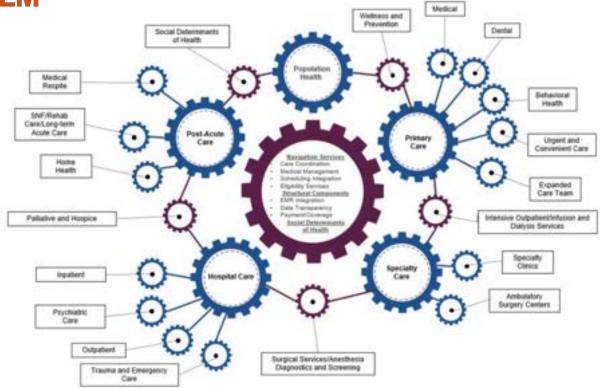
- COVID-19 response
- Musculoskeletal Institute
- Women's Health Institute
- Gastroenterology (GI) clinic





COLLABORATIVELY ADDRESSING GAPS IN THE INTEGRATED DELIVERY SYSTEM

Components of a High Functioning Health Care Delivery System (from the Central Health Equity-Focused Service Delivery Strategic Plan, pg. 17)

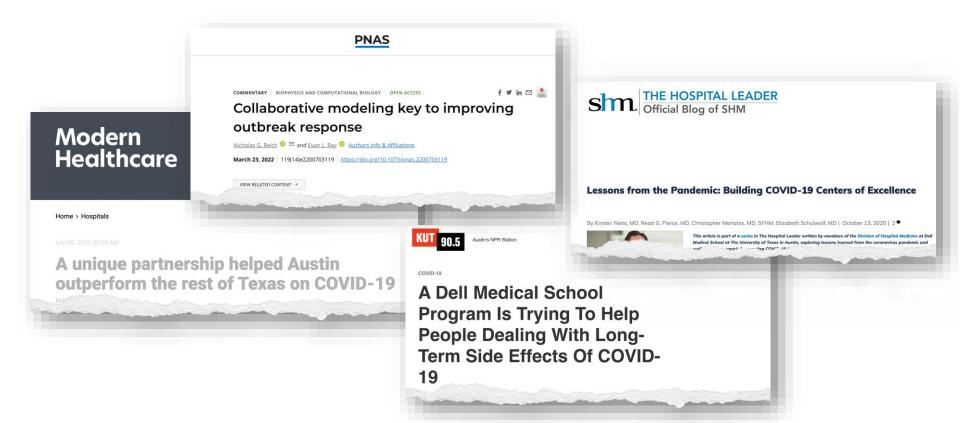


# COLLABORATIVELY ADDRESSING GAPS IN THE INTEGRATED DELIVERY SYSTEM: KEY MILESTONES





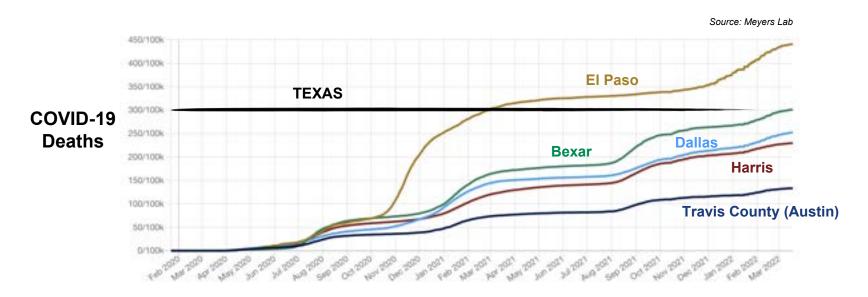
# COLLABORATIVELY ADDRESSING GAPS IN THE INTEGRATED DELIVERY SYSTEM: COVID-19





# COLLABORATIVELY ADDRESSING GAPS IN THE INTEGRATED DELIVERY SYSTEM: COVID-19

**Travis County's comprehensive COVID-19 response** included Austin Public Health, elected officials, hospital systems, UT Austin/Dell Medical School and other partners.





# COLLABORATIVELY ADDRESSING GAPS IN THE INTEGRATED DELIVERY SYSTEM: MUSCULOSKELETAL INSTITUTE

In the last year:



**6,034** unique patients



**13,537** patient visits

**42%** of unique patients (2,540 of 6,034) **funded by MAP, Medicaid or Medicare** 

(Since launch in 2017, care has been provided to 15,934 unique patients during 43,663 patient visits.)





### COLLABORATIVELY ADDRESSING GAPS IN THE INTEGRATED DELIVERY SYSTEM: MUSCULOSKELETAL INSTITUTE

In collaboration with Ascension Seton, CommUnityCare, the Community Care Collaborative and community physicians, a pilot project **eliminated a year-long waiting list.** Now, new patients are seen within **one week**.

#### 2016 Pilot Program

 1,400 MAP patients on waiting list of up to a year (eliminated wait list in ~7 months)

### **Impact**

Wait times for care now ~1 week



# COLLABORATIVELY ADDRESSING GAPS IN THE INTEGRATED DELIVERY SYSTEM: MUSCULOSKELETAL INSTITUTE (MSK)





# COLLABORATIVELY ADDRESSING GAPS IN THE INTEGRATED DELIVERY SYSTEM: WOMEN'S HEALTH INSTITUTE

In the last year:



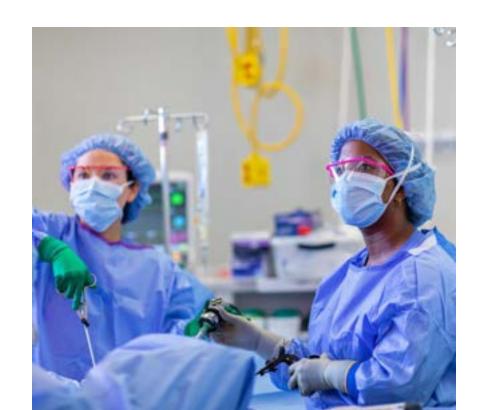
**4,258** unique patients



**10,192** patient visits

26%of unique patients (1,105 of 4,258) funded by MAP, Medicaid or Medicare

(Since launch in 2017, care has been provided to 9,429 unique patients during 32,816 patient visits.)





### **COLLABORATIVELY ADDRESSING GAPS IN THE INTEGRATED DELIVERY SYSTEM: WOMEN'S HEALTH INSTITUTE**



The University of Texas at Austin
Dell Medical School

Catalyst

Innovations in Care Delivery

CASE STUDY | ARTICLE PREVIEW

### An Innovative Approach to Treating **Complex Gynecologic Conditions**

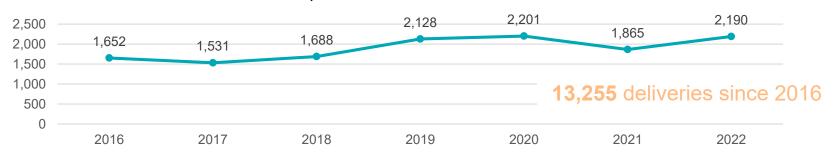
How the Women's Health Institute at The University of Texas at Austin designed their clinic to provide comprehensive, teambased, and patient-centered care for women.



## COLLABORATIVELY ADDRESSING GAPS IN THE INTEGRATED DELIVERY SYSTEM: WOMEN'S HEALTH CARE REDESIGN

**Reducing Opioid Use:** With standardized pain treatment for pregnant and postpartum women, a **26% decrease** in chance of post-partum opioid use (2019 published data).

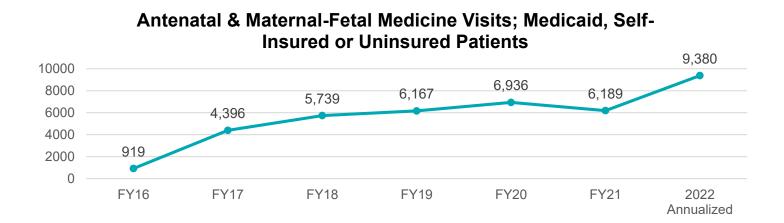
#### **Deliveries, Medicaid & Uninsured Patients**



Attending Physician: Ascension Medical Group/UT Health Austin Obstetrician or Maternal-Fetal Medicine (MFM) group

### COLLABORATIVELY ADDRESSING GAPS IN THE INTEGRATED DELIVERY SYSTEM: WOMEN'S HEALTH CARE REDESIGN

**Redesigning the system of women's health care** in Travis County resulted in a **ten-fold increase** in antenatal and maternal-fetal medicine visits from 2016-2022 for those who need them most.





# COLLABORATIVELY ADDRESSING GAPS IN THE INTEGRATED DELIVERY SYSTEM: GASTROENTEROLOGY (GI CARE)

In collaboration with the CommUnityCare team, GI specialists are improving access to care: A pilot project **cut wait times** from 6 months to **less than 2 weeks** for CUC patients with GI and liver conditions/diseases (among the most common specialty referrals).

Example of a successful pilot program (2019):

- Team-based model launched at 2 CommUnityCare clinics
- Cleared backlog of 1,300 patients on 6-month wait list
- E-consults with ~3,800 new patients
- Avoided clinic visits for 72% of patients (easier for patients and avoids co-pays)

- Decreased unnecessary testing and procedures
- Clinic wait times cut to less than 2 weeks
- Consult waits for new referrals cut to 1 day (~11 new referrals daily)

### **IN PARTNERSHIP**

Working with Central Health partners to plan for **specialty care and services** at the new Rosewood-Zaragosa Health Center.









### **FUTURE CLINICAL OPPORTUNITIES**

Additional service opportunities through enduring strategies.

Two master service contracts:

#### PROFESSIONAL AND FACILITY SERVICES

- PASC (Post-COVID Clinic)
- Advanced imaging
- Tubal ligation (bundle)
- Ophthalmology
- Podiatry surgical services

#### PROFESSIONAL SERVICES RELATIONSHIP

- · Mimics CUC contract
- MSA structure allows providers to be added as services needed
- Subspecialty care integration
- Improved access

Photo credits include UT Health Austin













#### **FUTURE COLLABORATIVE OPPORTUNITIES**

- Alignment and collaboration on identified strategic priorities
- Address prioritized public health issues
- Continued support for communities disproportionately affected by COVID-19
- Health equity
- Scale successful clinical programs
- Increase agility and provide more specialized care more efficiently by developing contracting, such as:
  - Master contract agreement for specialty care
  - Professional service agreements for Central Health care expansion
  - Amending CCC agreement for expanded infectious disease coverage









